

AUDITORIUM

Auditorium Technical Specifications

1. Seating -

*fixed seating for 1508

*16 additional handicap access spaces

2. Stage -

*29 ft. deep from proscenium wall to rear traveler, 39 ft. to rear wall
*50 ft. wide by 24 ft. high proscenium opening
*stage manager's panel located stage right
*clear-com communications to all production areas

3. Rigging -

*grand drape is split and travels on and off via hand pull, drape is dead hung *stage is hung with four sets of black velour legs and three borders

*upstage black velour travelers

*6 counter weight empty battens available

*4 sound shells on counter weight battens, shells have integral lighting

*3 motorized electric battens

*2 dead hung black velour side tabs

*scrim.....

*сус.....

4. Loading Dock & Backstage -

*loading doors: 12 ft. by 12 ft. *loading dock is elevated (30" tall with bumper pads) *located approximately 15 ft. from stage left

5. Dressing Rooms -

*two 30 ft. by 22 ft. dressing rooms, located adjacent to stage left, each equipped with make-up mirrors, shower and restroom

6. Electrical -

*100 amp disconnect panel located at loading dock (stage right) *200 amp disconnect panel located at loading dock (stage right)

7. Sound/Video -

*Yamaha LS9-65 digital sound board at sound booth in rear of theater *28 microphone inputs on stage

*9 overhead hanging stage microphones

*4 portable stage monitors

*4 portable loud speakers for sound effects (outputs in each corner of the audience)

*8" under floor pass-through conduit from stage to mid-house mix position (road show position)

*Clear-Com 2 channel production intercom system
*18 wireless microphones
*24 hardwired microphones
*recording capabilities
*two '20 x 11'-3" projection screens mounted at the sides of the proscenium served by two Sony projectors at the rear of the audience
*video system controlled by a wireless Crestron control system
*video inputs on stage, at mid-house mix position, and in the control room at the rear of the theater
*video and audio monitoring from theater to back of house locations

8. Lighting -

*programmable computerized lighting console (ETC Ion with 2x10 Fader Wing) *1,000 channels

*10,000 cues/99 cue lists

*house light plot determined by owner, initial setup 15 area

*two 1200 watt Catato HMI follow spots

*18 Source 4 - 19"

*24 Source 4 - 26"

*21 Source 4 – pars

*30 Source 4 – parnels

*24 500watt work lights

*front of house catwalk - 24 cir

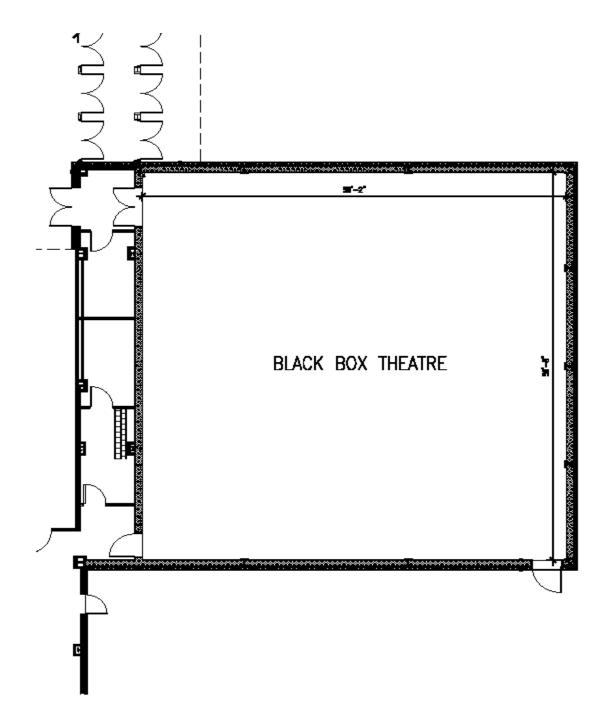
*2 mid-house torms - 2 cir each

*apron elec - 12 cir

*apron torms – 2 cir each

*over stage electrics - 30 cir each

BLACK BOX THEATRE



Black Box Theatre Technical Specifications

1. Seating -

*200 chairs for flexible seating

2. Stage -

*walk-along black velour curtain on one end of Black Box Theatre

3. Sound/Video -

*Allen and Heath Mix Wizard 14 channel mixer *ClearCom 2 channel production intercom system

*audio monitoring from Black Box Theatre to back of house locations

*Tannoy series V12 overhead loudspeakers

*16' x 9' projection screen served by a Sanyo projector

4. Lighting -

*ETC Ion 1000 lighting control console with monitors

*1 Radio remote focus unit

*SR48, 96 dimming circuit dimming rack, populated with 24 dual 20A dimming modules. 48 dimming circuits may be hot at one time. Dimming modules may be moved around in dimming rack

*1 unison portable LCD architectural preset control

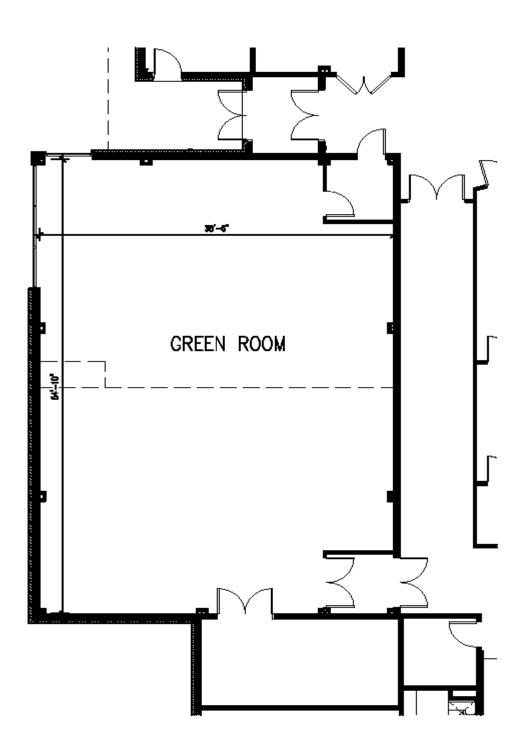
*36 2-circuit outlet boxes (mounted on lighting catwalk)

*4 4-circuit outlet boxes (mounted on lighting catwalk)

*16 ETC Source 4 Ellipsoidals, 36 degree fixture

*16 ETC ParNel fixtures

Jerry Fay Wilhelm Center for the Performing Arts Technical Specifications Continued



Green Room

Green Room Technical Specifications

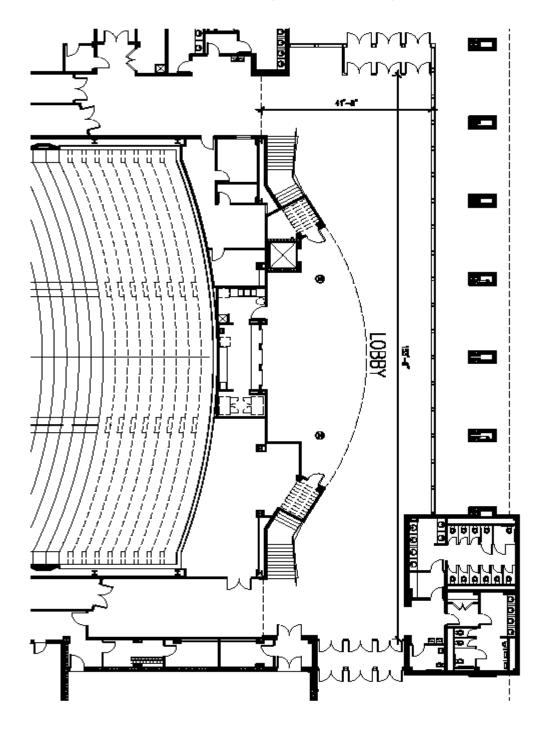
1. Seating -

*100 patrons

2. Audio – Visual

Jerry Fay Wilhelm Center for the Performing Arts Technical Specifications Continued

Foyer / Lobby



Foyer/Lobby Specifications

1. Seating -

*75 patrons for special catered events

- 2. Audio Visual
- 3. Concession Stand -

*coffee and tea maker

*ice machine

*sink

*several outlets for crock-pots, microwaves, etc.

*renters are responsible for bringing all food and beverage in and for clean-up after the event. No food may be stored in the concession stand after the event has ended. All food and beverage brought into the concession stand should be in a sealed container or wrapping of some kind.